

### AMES25-277NZ AC-DC Converter

Click to

samples

# AMES25-277NZ



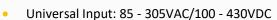
The AMES25-277NZ is a 25W AC/DC converter that offers greater cost effectiveness due to material normalization and production automation also leading to improved reliability and performance. Offering a commercial input voltage range of 85-305VAC and an output voltage range from 3.3-48V, this series will offer many benefits to your new system design.

This new series offers great operating temperatures, from -30°C to 70°C and also features an isolation of 4000VAC for improved reliability and system safety. Furthermore, a high MTBF of 450,000h, output short circuit protection (OSCP), output over-current protection (OCP) and an output over-voltage protection (OVP) come standard with the series.

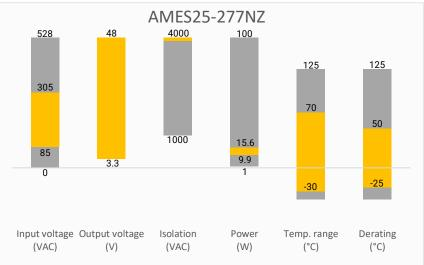
The AMES25-277NZ is suitable for street lighting controls, grid power, instrumentation, industrial controls, communication and civil applications.

Summary

## Features



- Operating Temp: -30 °C to +70 °C
- High isolation voltage: Up to 4000VAC
- Low ripple & noise, 120mV(p-p) max.
- Output short circuit, over-current, over-voltage protection
- Regulated Output







Product Training Video (click to open) Application Notes



www.Aimtec.com



# Models & Specifications

#### Single Output

Model	Input Voltage (VAC/Hz)	Input Voltage (VDC)	Max Output Wattage (W)	Output Voltage (V)	Output Voltage Adjustable Range (V)	Output Current max (A)	Maximum capacitive load (μF)	Efficiency @230VAC Typ. (%)
AMES25-3S277NZ	85-305/47-63	100-430	19.8	3.3	2.85-3.6	6	5000	78
AMES25-5S277NZ	85-305/47-63	100-430	25	5	4.5-5.5	5	4000	81
AMES25-12S277NZ	85-305/47-63	100-430	25.2	12	10.8-13.2	2.1	3000	85
AMES25-15S277NZ	85-305/47-63	100-430	25.5	15	13.5-16.5	1.7	2000	86
AMES25-24S277NZ	85-305/47-63	100-430	26.4	24	22-27.6	1.1	1000	87
AMES25-48S277NZ	85-305/47-63	100-430	27.36	48	42-54	0.57	500	88
Note: Add suffix "_P" for optional terminal protective cover (ev. AMES25-3S277NZ-P is terminal with protective cover version) or suffix "_O" for								

Note: Add suffix "-P" for optional terminal protective cover (ex. AMES25-3S277NZ-P is terminal with protective cover version) or suffix "-Q" for conformal coating (ex. AMES25-3S277NZ-Q is conformal coating version).

#### Input Specifications

Parameters	Conditions	Typical	Maximum	Units
	115VAC		0.6	А
Input current	230VAC		0.34	A
Inrush current	Cold start, 115VAC	20		А
musn current	Cold start, 230VAC	40		А
Leakage current	277VAC		0.5	mA

#### **Output Specifications**

Parameters	Conditions	Typical	Maximum	Units
Voltage accuracy	3.3V output	±3		%
	5V output	±2		%
	Others	±1		%
the superior test	3.3, 5V output	±0.5	±1	%
Line regulation	Others	±0.5		%
	0-100% load, 3.3, 5V output	±1	±2	%
Load regulation	0-100% load, Others	±0.5	±1	%
Dinula 9 Noise*	48V output	120		mV p-p
Ripple & Noise*	Others	100		mV p-p
Start-up delay time		300		ms
	115VAC	8		ms
Hold up time	230VAC	60		ms

\* Ripple and Noise are measured at 20MHz bandwidth. Please refer to the application note for specific details. Measured with a 47μF electrolytic capacitor and a 0.1μF ceramic capacitor.

#### **Isolation Specifications**

Parameters	Conditions	Typical	Rated	Units
Tested I/O voltage	60 sec, leakage current < 10mA		4000	VAC
Tested Input to GND voltage	60 sec, leakage current < 10mA		2000	VAC
Tested Output to GND voltage	60 sec, leakage current < 10mA		1250	VAC
Resistance (I/O, I/O to GND)	500VDC		100	MΩ



## General Specifications

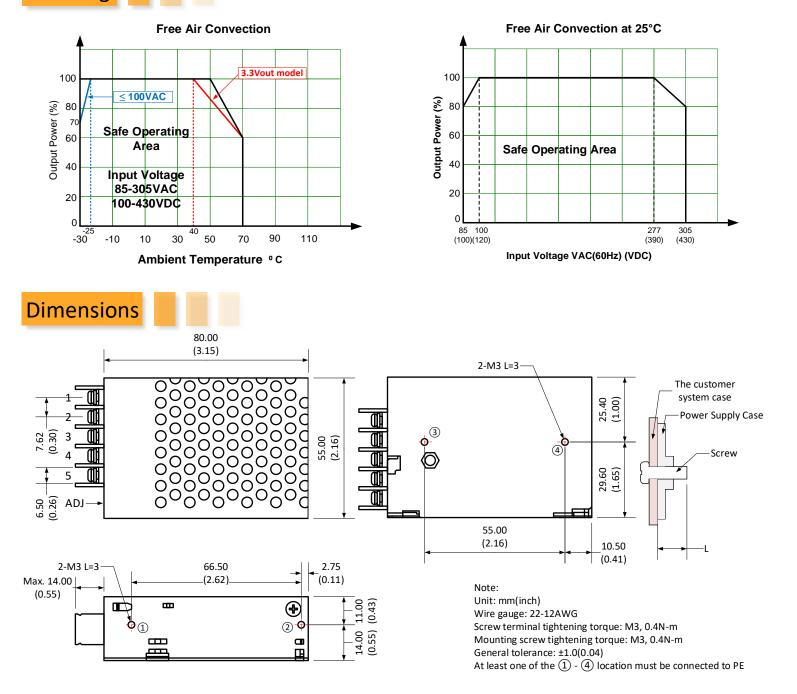
Parameters	Conditions	Typical	Maximum	Units	
Safety class	Class I				
Switching Frequency		65		KHz	
Over Current protection	Auto recovery	≥ 110	300	% of lout	
	3.3V output, hiccup or voltage clamp		6.75	VDC	
	5V output, hiccup or voltage clamp		7.75	VDC	
	12V output, hiccup or voltage clamp		16.2	VDC	
Over voltage protection	15V output, hiccup or voltage clamp		20.25	VDC	
	24V output, hiccup or voltage clamp		32.4	VDC	
	48V output, hiccup or voltage clamp		60	VDC	
Short circuit protection	Hiccup, Continuous, Auto recovery, Recovery time < 5 sec				
Operating temperature	See derating graph	-30 to +70		°C	
Storage temperature		-40 to +85		°C	
	230VAC, 48V output		0.5	W	
No load power consumption	230VAC, Others		0.3	W	
	-30°C to -25°C, 85VAC - 100VAC	6		%/°C	
	40 °C to 70 °C, 3V	1.33		%/°C	
Power derating	50 °C to 70 °C, 5/12/15/24/48V	2		%/°C	
	85VAC - 100VAC	1.33		% / VAC	
	277VAC - 305VAC	0.72		% / VAC	
Ambient temperature derating	Operating altitude > 2000m	3.5		°C / 1000m	
Temperature coefficient		±0.03		%/°C	
Cooling	Free air convection				
Leave follow	Non-condensing, storage		95	% RH	
Humidity	Non-condensing, operating	>20	90	% RH	
Case material	Metal (5052 Aluminum, SGCC)				
Weight		115		g	
Dimensions (L x W x H)	3.15 x 2.16 x 0.98inch (80.0 x 55.0 x 25.0mm)				
MTBF	> 450 000 hrs (MIL-HDBK -217F, t=+25°C)				

output load unless otherwise specified.

Safety Specifications				
Parameters				
Agency approvals	CE EN62368-1; cULus UL 62368-1			
	Design to meet IEC 62368-1, GB4943			
	EMC - Conducted and radiated emission	CISPR32 / EN55032, class B		
	Electrostatic Discharge Immunity	IEC 61000-4-2 Contact ±6KV / Air ±8KV, Criteria B		
Standards	RF, Electromagnetic Field Immunity	IEC 61000-4-3 10V/m, Criteria A		
Stanuarus	Electrical Fast Transient/Burst Immunity	IEC 61000-4-4 ±2KV, Criteria A		
	Surge Immunity	IEC 61000-4-5 L-L ±1KV/L-G ±2KV, Criteria A		
	RF, Conducted Disturbance Immunity	IEC 61000-4-6 10Vr.m.s, Criteria A		
	Voltage dips, Short Interruptions Immunity	IEC 61000-4-11 0%, 70%, Criteria B		



# Derating

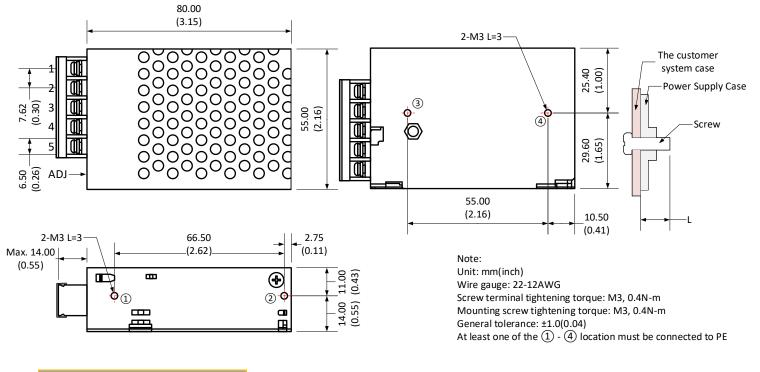


Single Pin Output Specifications			
Pin	Function		
	-V Input (L)		
	2 +V Input (N)		
	PE GND		
	-V Output		
	+V Output		
ADJ Voltage adj knob			

www.Aimtec.com



#### -P terminal with protective cover version



Single Pin Output Specifications		
Pin	Function	
1 -V Input (L)		
	+V Input (N)	
	PE GND	
	-V Output	
5 +V Output		
ADJ Voltage adj knob		

**NOTE: 1.** Datasheets are updated as needed and as such, specifications are subject to change without notice. Once printed or downloaded, datasheets are no longer controlled by Aimtec; refer to www.aimtec.com for the most current product specifications. **2.** Product labels shown, including safety agency certifications on labels, may vary based on the date manufactured. **3.** Mechanical drawings and specifications are for reference only. **4.** All specifications are measured at an ambient temperature of 25°C, humidity<75%, nominal input voltage and at rated output load unless otherwise specified. **5.** Aimtec may not have conducted destructive testing or chemical analysis on all internal components and chemicals at the time of publishing this document. CAS numbers and other limited information are considered proprietary and may not be available for release. **6.** This product is not designed for use in critical life support systems, equipment used in hazardous environments, nuclear control systems or other such applications which necessitate specific safety and regulatory standards other the ones listed in this datasheet. **7.** Warranty is in accordance with Aimtec's standard Terms of Sale available at <u>www.aimtec.com</u>.